

# Experience Sharing Practices WORKSHOP



To: ERAW2021 Virtual Conference

From: Zina Amarjargal, Facilitator for National Seminar on ER

Date: August 16,



#### Introduction



- My name is Zina Amarjargal
- . I help ER teachers
- I can practice with people who need to overcome their fear of public speaking

## Objective

At the end of this workshop the participants will be able to apply the presentation elements they have been guided during the exercises time

(1-2 mins)

# Contents



Oll Expectations & workshop rule time

MIRO board interaction

2 Introduce the exercise module Presentation 7 elements & Mentimeter.com for feedback

In accordance with Presentation skill practices, volunteer presenters share their ER examples

04 Wrap -up



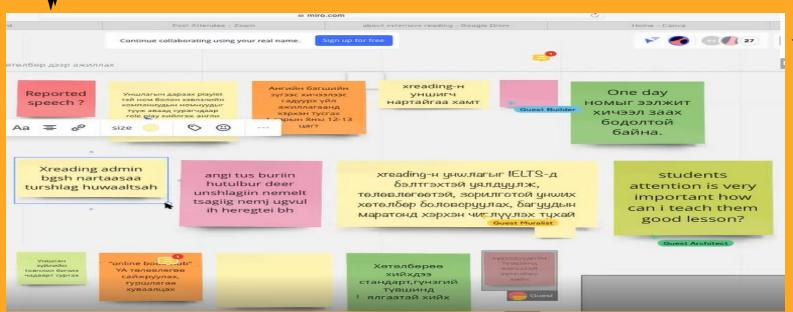
Revisit back to expectations together and evaluate the workshop

4-5 mins)

# 014

#### Expectations and workshop rules

### Interaction at MIRO BOARD













#### **Instruction and template to Presenters**

#### **OVERALL PRESENTATION: Learning Objectives**

AREA Subject Title	DETAILS EXPERIENCE SHARING ON EXTENSIVE READING
Duration	15 minutes
General Learning Objectives	At the end of15 minute- presentation the participants will be able to:  1Understand the importance of Extensive Reading activities into Intensive Program  2. Identify the micro training influence to my presentation skills  3. Deliver a speech gets better score at B feedback form

The objective is totally achieved

Feedback form example each sub litem in a	10 points	scal
	Rating	Cor

recupact fulfill example each sublitem in a	110 point :	scale
Criteria	Rating	Comments
<ul> <li>Introduction</li> <li>1. Grabs the attention of audience</li> <li>2. Creates an interest to anticipate</li> <li>3. Enrolls the participants into the presentation</li> </ul>		
Objective 1. Objective is specific and clearly stated 2. Focuses the purpose of 15 minutes interaction		
<ul><li>Content</li><li>1. Able to relate the contents to National Facilitator needs</li><li>2. ER practices are presented in clear perspective</li></ul>		
Process  1. Draws out from the participants 2. Participants are involved in		
<ul><li>Communication</li><li>1. Speaks clearly using appropriate words/express passion in voice</li><li>2. Uses relevant body language / shows enthusiasm</li></ul>		
Conclusion		

## Sample from the Seminar

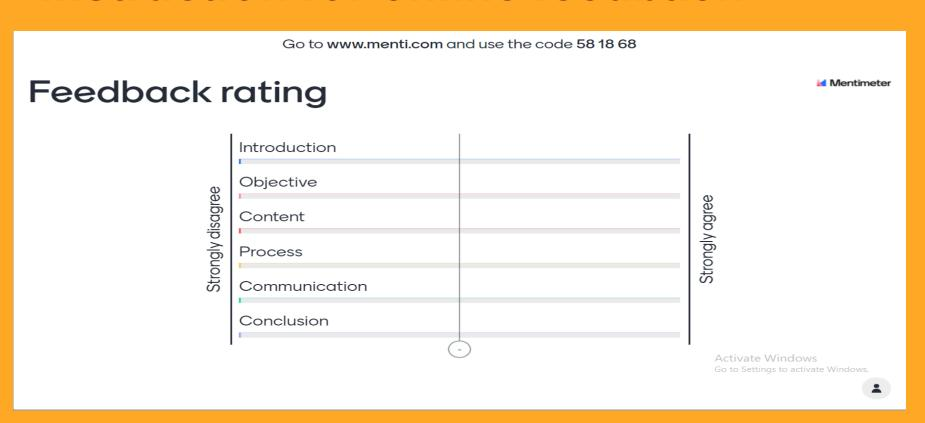


end 10 is the highest  Somments  - Well organized Yet  needed to be more Gratin  Was clear but not  Focused
- Well organized Yet needed to be more Gratin - Was clear but not
- Well organized Yet needed to be more Gratin - Was clear but not
- relevant - needed to be more.
- time was not enough - needed Some innovation
- Very Confident yet the language was a barrier
- No tools used
= Wedidnot reach Conclusion -

#### MICRO-LAB FEEDBACK

- Fechive commination	Name of Observer: Carrilo Bed affine Date: 18/15/17:		
h sub-item in a 10-point scale: 1 is Criteria	Rating	0 is the highest  Comments	
attention of the audience in interest to anticipate e participants into the programme	9	Very augatine (.	
s are specific and clearly stated s the purpose of 15 mins interaction	9	vous dearly.	
elate the contents to my needs spresented in clear perspective oundations are brought out o more effectively evangelize	9	Very good condeurs.	
ut from the partcipants ints are involved ith questions effectively to the jon of the entire audience ve methods are used personal experiences to challenge	9	Very much. Medhods were vory	
clearly using appropriate words levant body language les passion in her/his voice enthusiasm in his/her communication communication to international audien	8.	Tu du beginning timid. Boldness came after Good	
propriate tools triety of tools Tools contribute to our learning	10.	tools were fearlo_	
clusion links all parts toward the goal active is achieved totally tivated and willing to learn more illenged to practice what I learned lagement of time, the planning and are done well	7	facked . Clear Condusion.	

#### Instruction for online feedback







# 03

## Exercise / discussion

( 15 minute PPT presentation15 minute –Feedback /comments )

#### **Discussion**



#### **MIRO** interaction

It was new
We were comfortable
It was easy to access

#### mentimeter.com

2

Online workshop and lessons access

Can evaluate the workshop Response can be received.









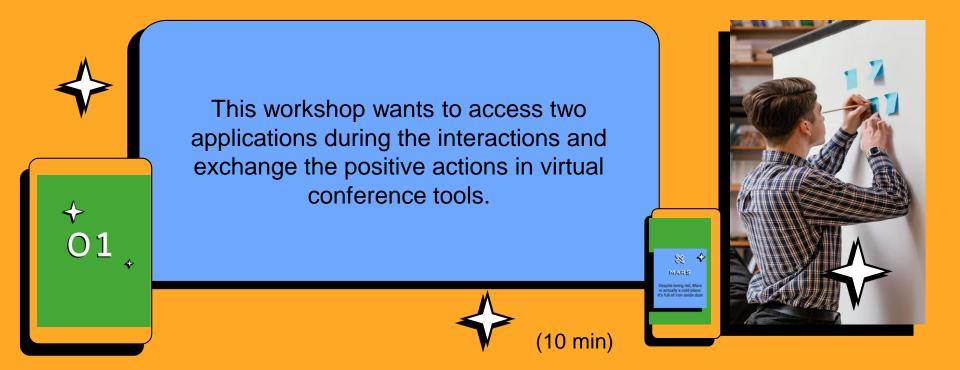
# Conclusion



(10 minutes)

#### WRAP -UP

# Participants were able to interacted presentation skills practices through Feedbacks & comments



# THANK YOU

Do you have any questions?

zamarjargal@gmail.com +976 8924667, 91615431

Mongolian Extensive Reading Association August 16,2021